




The data - driven gap is widening



Amazon and Walmart are as much data organizations as retailers.. with their own data scientists and sophisticated technology.



Large enterprises now spend 55x more than the average up-and-coming companies on R&D/technology.



Using analog tools to compete in a dynamic, data driven world means constantly playing from behind

And pandemic - induced disruption complicates matters

94% of Fortune 1000 companies are seeing supply chain disruption from COVID - 19.

63% of small businesses have had to a lter their supply chains.

of companies plan to downg rade their growth outlooks (or have already done so).

75% of companies have had negative or strongly negative impacts on their business.



Leveling the playing field to compete and grow





Predicta bility in the era of change



Capture loyalty & profit potential



Po we rful s im p licity



Capital savings for reinvestment



Prescriptive insights in real time



Future - proo fing your business



© 2010-2022 NETSTOCK. All rights reserved. Confidential - do not duplicate or distribute.

Why do we hold inventory?





Risks to Availability

■ Why do we hold inventory?





ERP & MRP = Risk





Executive

Strategic modelling; business goals



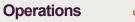
Sales

More stock to avoid stock - outs



Finance

Less inventory; get excess down



Try to find a balance



© 2010-2022 NETSTOCK. All rights reserved. Confidential-do not duplicate or distribute.

Netstock risk methodology

N

The amount of money invested in inventory is driven by financial and marketing strategy and is optimised to cover the inventory risk.

Financial strategy

- Inventory value
- Stock turns

Marketing strategy

- Fill rate target
- Product range





Every order in line with inventory policy and targets

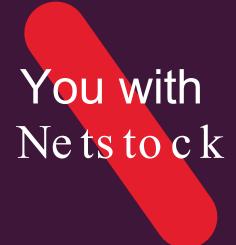


Demand risk supply risk

Drivers



Multipliers





Increase visibility

View stock KPIs, classifications, supplier performance for data driven decision making



Improve fill rate

Reduce stockouts and increases sales. Improve fill rate by up to 15%



Optimize stock

Release cash tied up in excess inventory. Reduce inventory by up to 35%



Efficient ordering

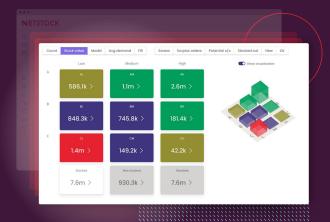
Reduce time spent on planning, forecasting and ordering by up to 70%

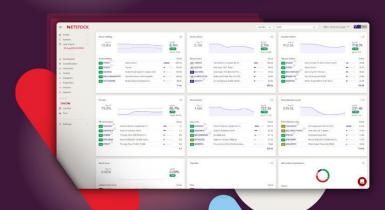


Forecast accuracy

Improve forecast accuracy by up to 50%

- Forecasting item level
- Supplier delivery performance
- Item inventory policy
- Replenishment item level
- Forecasting macro level
- Bill of materials
- Distribution requirements planning

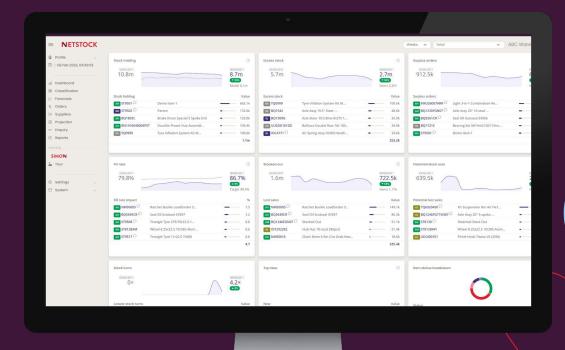






**** Demo





Onboarding Steps & Timeline



Launch

Implementation & planning

- o Discovery session
- $\circ\, \text{Set goals}$
- o Agree plan



Integrate

Automatic Data Flow

- $\circ\, \text{Connect to ERP}$
- Tweak extracts
- $\circ\, \text{Configure S/W}$



Refine

Data Refinement

- o Fix data issues
- $\circ\, \text{Code procedures}$
- o Classify items
- o Supersessions
- o Refine forecasts
- Set base policy



Learn

Structured Training

- o Instructor led
- o Online (SIMON)

Hands On Training

- $\circ \, \text{Forecasting} \\$
- o Policy
- o Replenishment
- $\circ \, \text{Projections} \,$



Use

User Acceptance Testing

- Forecasting
- o Policy
- $\circ \, \text{Projections} \,$
- $\circ\, \text{Replenishment}$
- o Performance
- o Maintain data

Go Live

8- 12 weeks

Netstock monthly subscription includes

- Unlimited users
- App support
- Backups
- Automatic upgrades
- Anywhere, anytime, any device



Netstock builds on your ERP

Netstock seamlessly integrates with leading ERP systems, automatically ingesting data to rapidly deliver smart inventory optimization recommendations.







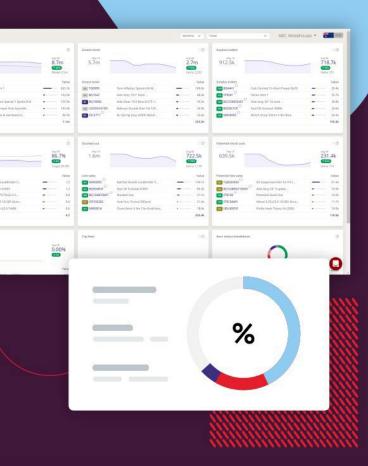








15



The inventory toolkit you need to ensure growth



Predictability in the era of change



Powerful simplicity



Capture loyalty & profit potential



Capital savings for reinvestment

10-2022 NETSTOCK. All rights reserved. Confidential - do not duplicate or distribute.





